

55" LCD Display Rev 1.0

Contents:

Product Description and Notes_	Page 1
Tilt Angle and Rotation	Page 1
Ventilation Recommendations	Page 2
Display Dimensions	Page 3-4
Display Dimensions with stand	Page 5
Optional Speaker Dimensions	Page 6-7
Dimensions of Optional Wall Mount (WMK-6598)	Page 8
Input Terminals	Page 9
Control Codes	Page 9
Browser Control	Page 10



Dimensions without stand: 49.4" (W) x 28.5" (H) x 5.4" (D)

71.9lbs

76.7 lbs

49.4" x 29.9"(H) x 15.7"(D)

Dimensions with stand:

Weight without stand:

Weight with stand:

Product Description:

Type: LCD Display Resolution: 1920 x 1080 Aspect Ratio: 16:9

FCC: Class A Power Consumption: 310W (typ)

BTU's: 1057.76 BTU/hour 1842.56 BTU/hr

540W (abs max)

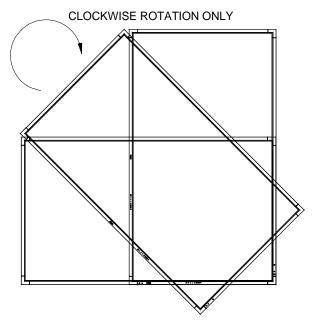
NOTES:

This document is intended to be used as a reference guide to supply useful information for a design or installation. It is not intended to be a step-by step procedure for installation.

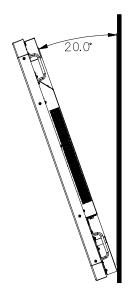
- Any ceilings or walls must be strong enough to support the monitor and the installation must be in accordance with any local building codes. All mounts should make secure contact to wood studs.
- 4:3 sources can be displayed on the 16:9 screen in either normal aspect ratio with bars on the left or right, or stretched horizontally to fill the screen using the menus (see "Aspect Modes" in menus and user manual).
- Distances are in inches, for millimeters multiply by 25.4.
- Distances may vary ±5%.

Tilt Angle and Rotation:

Below is the maximum angle the monitor can be tilted. Note that the monitor can only be tilted in the landscape position.



MAXIMUM TILT ANGLE



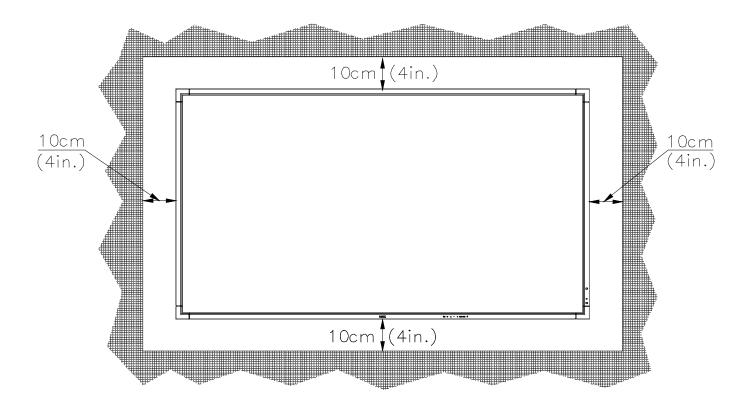
www.necdisplay.com X554HB Page 1 of 10



55" LCD Display Rev 1.0

Ventilation Recommendations:

Dimensions below are minimum required for proper ventilation.



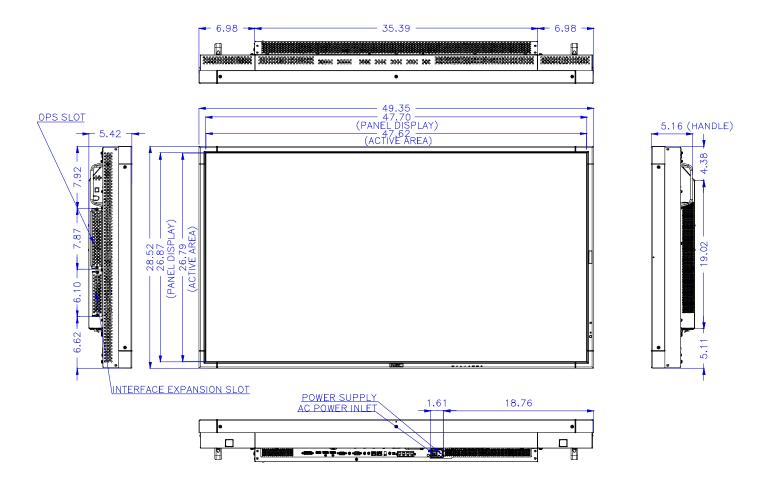
NOTE:

• The ventilation space should not be covered or closed off at the front of the opening. If for some reason the opening needs to be covered, other means of ventilation will need to be incorporated into the design. Contact NEC for design review and recommendations.

www.necdisplay.com X554HB Page 2 of 10

55" LCD Display Rev 1.0

Display dimensions:

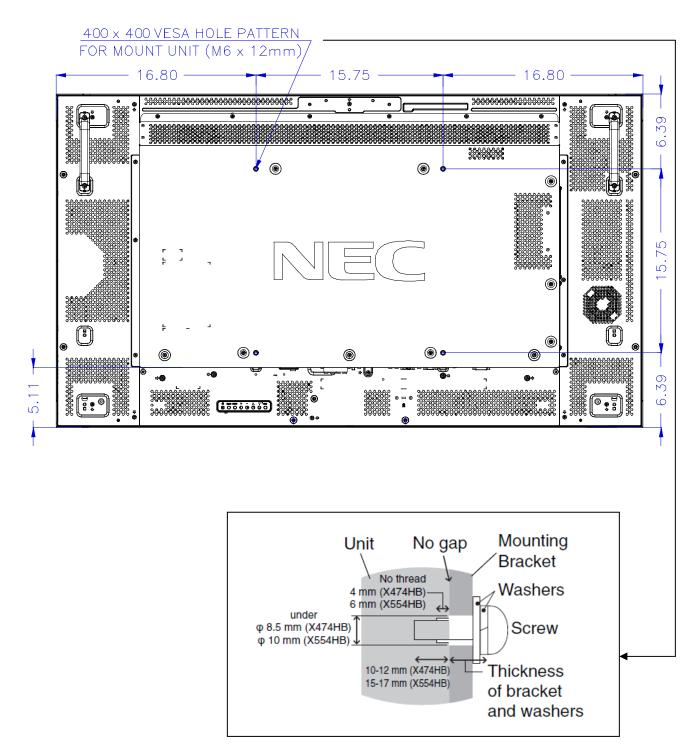


www.necdisplay.com X554HB Page 3 of 10

X554HB Installation Guide 55" LCD Display

LCD Display Rev 1.0

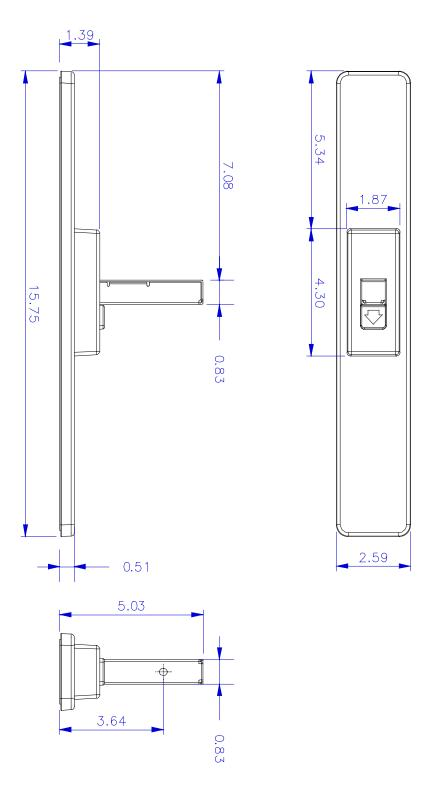
Display dimensions (cont.):



www.necdisplay.com X554HB Page 4 of 10

55" LCD Display Rev 1.0

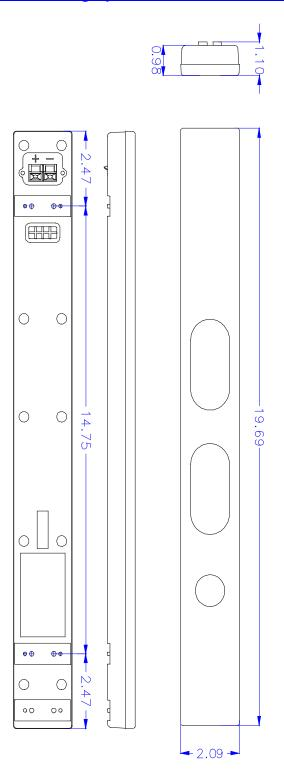
Table Top Stand Dimensions (ST-801):



www.necdisplay.com X554HB Page 5 of 10

55" LCD Display Rev 1.0

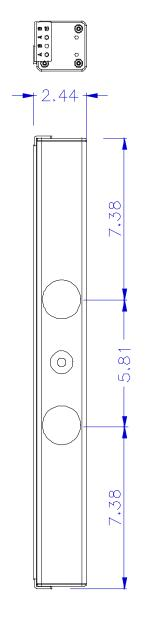
Dimensions of Optional Front-Firing Speaker (SP-TF1)

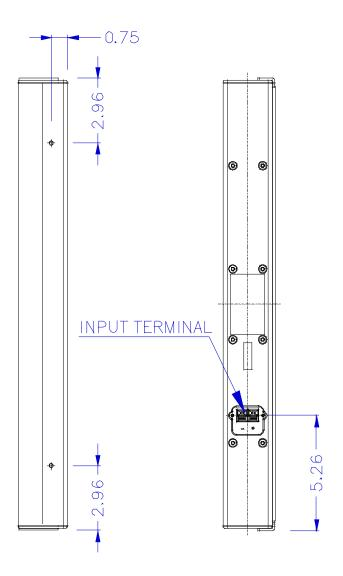


www.necdisplay.com X554HB Page 6 of 10

55" LCD Display Rev 1.0

Optional Side-Firing Speaker Dimensions including holder (SP-RM1):





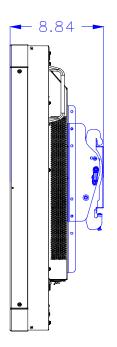


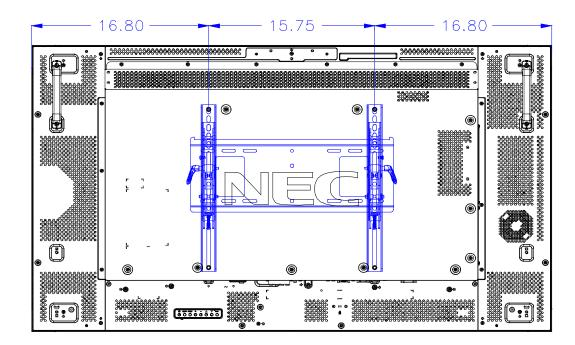
www.necdisplay.com X554HB Page 7 of 10

X554HB Installation Guide 55" LCD Display

Rev 1.0

Dimensions with Optional Wall Mount Kit (WMK-3257):





www.necdisplay.com X554HB Page 8 of 10



55" LCD Display Rev 1.0

Input Panels:

Bottom:



Control Codes:

Function (Monitor ID = 1)	Code Data
Power ON	01 30 41 30 41 30 43 02 43 32 30 33 44 36 30 30 30 31 03 73 0d
Power OFF	01 30 41 30 41 30 43 02 43 32 30 33 44 36 30 30 30 34 03 76 0d
Input Source Select DisplayPort	01 30 41 30 45 30 41 02 30 30 36 30 30 30 30 46 03 04 0d
Input Source Select DVI	01 30 41 30 45 30 41 02 30 30 36 30 30 30 30 33 03 71 0d
Input Source Select VGA	01 30 41 30 45 30 41 02 30 30 36 30 30 30 30 31 03 73 0d
Input Source Select HDMI	01 30 41 30 45 30 41 02 30 30 36 30 30 30 31 31 03 72 0d
Input Source Select Y/Pb/Pr	01 30 41 30 45 30 41 02 30 30 36 30 30 30 30 43 03 01 0d
Input Source Select OPTION	01 30 41 30 45 30 41 02 30 30 36 30 30 30 30 44 03 06 0d
Sound Mute ON	01 30 41 30 45 30 41 02 30 30 38 44 30 30 30 31 03 09 0d
Sound Mute OFF	01 30 41 30 45 30 41 02 30 30 38 44 30 30 30 32 03 0a 0d

NOTE: Contact your NEC rep for codes not listed. **NOTE:** Use a cross/reverse/null modem cable.

Cable Connection:

Communication Protocol:

Interface: RS-232C
Communication System: Asynchronous
Baud Rate: 9600 bps
Data Length: 8 bits
Parity: None
Stop Bit 1 bit
Communication Code: ASCII

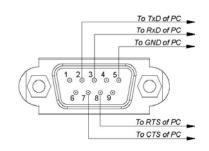
Interface: Ethernet (CSMA/CD

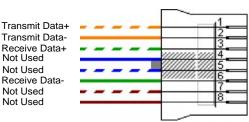
Communication System: TCP/IP (Internet Protocol Suite)

Communication Layer: Transport layer (TCP)

IP Address: 192.168.0.10 (default out of box)

Port Number: 7142 (Fixed)





NOTE: If so desired, jumper "Request to send" and "Clear to Send" together on both ends of the cable to simplify cable connection. These connections are not required. The only connections required are pins 2 (TxD), 3 (RxD) and 5 (GND).

www.necdisplay.com X554HB Page 9 of 10



55" LCD Display **Rev 1.0**

Browser Control

Information and control can also be available through the HTTP browser control menu.

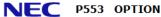
In order to accomplish this, type: http://<the Monitor's IP address>/pd_index.html

Note that the LAN Power needs to be turned on in order for the display to be controlled while the units are off.

All displays are set to the IP address 192.168.0.10 out of the box

FIRMWARE VERSION

Communicating network PC needs to be on the same subnet as display that is being communicated with



HOME

REMOTE CONTROL

PICTURE ADJUST AUDIO SCHEDULE OSD MULTI DISPLAY
DISPLAY PROTECTION
EXTERNAL CONTROL
ADVANCED OPTION1 ADVANCED OPTION2

NETWORK MAIL SNMP AMX CRESTRON NAME NETWORK PASSWORD PD LIST MEMO UPDATE FIRMWARE

HOME

FIRMWARE1

Welcome to the management and configuration web interface. You can use the navigation menus on the left to access additional pages.

1.031ED

MONITOR INFORMATION		
MODEL NAME	P553	
SERIAL	3Y000304NA	

FIRMWARE2	1.006		
FTUFDNIFT			
ETHERNET			
MAC ADDRESS	58:C2:32:DC:F8:BA		
IPv4 ADDRESS	192.168.0.14		
SUBNET MASK	255.255.255.0		
DEFAULT GATEWAY	0.0.0.0		
DNS PRIMARY	0.0.0.0		
DNS SECONDARY	0.0.0.0		

ID	
MONITOR ID	1
GROUP ID	

Copyright @ NEC Display Solutions, Ltd. 2013. All rights reserved.

NOTE:

Menus on the left side of the above screenshot can be altered to control the display Menu above is consistent with the X554HB though it states P553 on top

www.necdisplay.com X554HB Page 10 of 10