Dell™ KM632 Desktop Wireless Keyboard and Mouse

Setup

Keyboard

Features

Troubleshooting

Specifications

Mouse

Features

Troubleshooting

Specifications

Statutory Information

Warranty

Regulatory

Certifications

Information in this document is subject to change without notice.

 $\ensuremath{\text{@}}$ 2011 Dell Inc. All rights reserved.

Reproduction of these materials in any manner whatsoever without the written permission of Dell Inc. is strictly forbidden. Trademarks used in this text: Microsoft® and Windows® are registered trademarks of Microsoft Corporation in the United States and/or other countries; Dell™ and the Dell logo are trademarks of Dell Inc.

Other trademarks and trade names may be used in this document to refer to either the entities claiming the marks and names or their products. Dell Inc. disclaims any proprietary interest in trademarks and trade names other than its own.

2011 - 05 Rev. A00

Restrictions and Disclaimers

The information contained in this document, including all instructions, cautions, and regulatory approvals and certifications, is

provided by the supplier and has not been independently verified or tested by Dell. Dell cannot be responsible for damage caused as a result of either following or failing to follow these instructions.

All statements or claims regarding the properties, capabilities, speeds or qualifications of the part referenced in this document are made by the supplier and not by Dell. Dell specifically disclaims knowledge of the accuracy, completeness or substantiation for any such statements. All questions or comments relating to such statements or claims should be directed to the supplier.

Export Regulations

Customer acknowledges that these Products, which may include technology and software, are subject to the customs and export control laws and regulations of the United States ("U.S.") and may also be subject to the customs and export laws and regulations of the country in which the Products are manufactured and/or received. Customer agrees to abide by those laws and regulations. Further, under U.S. law, the Products may not be sold, leased or otherwise transferred to restricted end-users or to restricted countries. In addition, the Products may not be sold, leased or otherwise transferred to, or utilized by an end-user engaged in activities related to weapons of mass destruction, including without limitation, activities related to the design, development, production or use of nuclear weapons, materials, or facilities, missiles or the support of missile projects, and chemical or biological weapons.

Setup: Dell™ KM632 Desktop Wireless Keyboard and Mouse

System Requirements

The following is a list of system requirements:

- One USB port (for the USB Receiver)
 Microsoft Windows 7/Vista/XP, Media Center Edition and Linux Ubuntu

Getting Started


Contents of the Box • Setting Up •

Contents of the Box









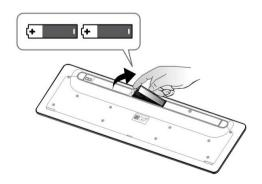


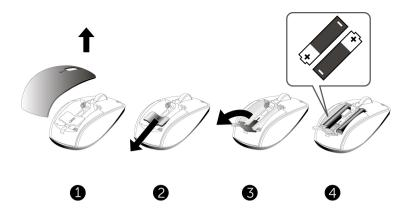




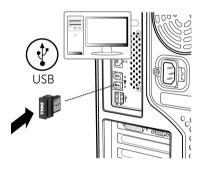
Setting Up

Step 1: Setting up the Keyboard





Step 3: Connect the USB Receiver to Computer



If your keyboard and mouse are NOT working, please refer to Troubleshooting: Dell™ KM632 Desktop Wireless Keyboard or Troubleshooting: Dell™ KM632 Desktop Wireless Mouse

Please read all restrictions and disclaimers.

Features: Dell KM632 Wireless Desktop Wireless Keyboard

Overview • Multimedia Functions • Application Keys and Windows Keys • On-Screen Display •

Overview

Dell™ KM632 Desktop Wireless Keyboard Front View



Label Description/Function

1 Battery Indicator Green-colored Power

Indicator

Amber-colored Low Battery Indicator

2 Sleep Key Press the Sleep key to

put computer to Standby

Mode.

To wake up computer, press any key on the

keyboard.

3 Multimedia Functions Mute, Volume up, Volume down, Play/Pause, Skip

forward, Skip backward

Dell™ KM632 Desktop Wireless Keyboard Back View



Label

- 1 Battery Compartment
- 2 On/Off Switch

Multimedia Functions



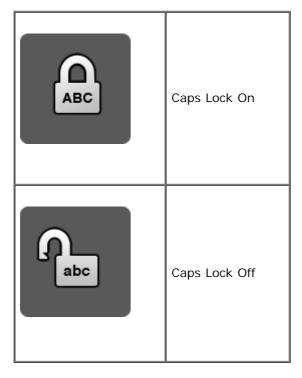
| Here | previous track |
|------|-----------------------------|
| ►/II | Play/Pause |
| | Skips forward to next track |

Application Keys and Windows Keys

| Key Combinations | Function |
|---------------------------|---|
| Application key | The same shortcut menu as right-clicking the desktop while pressing this key |
| Windows key | Start Menu |
| Windows key + E | Windows Explorer |
| Windows key + F | Find Document |
| Windows key + M | Minimize All |
| Windows key + R | Display Run Dialog box |
| Windows key + F1 | Display Help Menu |
| Windows key + TAB | Activate next taskbar button |
| Windows key + Ctrl + F | Find Computer |

| Windows key + Shift + M | Undo Minimize All |
|------------------------------|---------------------------|
| Windows key + Pause/Break | Perform a system function |

On-Screen Display



- Caps Lock allows the typing of all caps where appropriate, such as titles at the top of a page, without requiring the typist to manually keep the shift key depressed as long as needed.
- If the Caps Lock indicator does not appear on the screen, please download the driver from

www.support.dell.com/KM632.

Please read all restrictions and disclaimers.

Troubleshooting: Dell™ KM632 Desktop Wireless Keyboard

If you have problems with your keyboard:

- Check if the batteries are placed in the correct position.
- Check if the On/Off switch is on.
- After installing the batteries, you will see a green-colored power indicator on the front of the keyboard. The LED will fade off after 15 seconds.
- Remove and insert the USB receiver again.
- If you still have a problem, restart your computer.
- Try the USB Receiver on another USB connector.

Please read all restrictions and disclaimers.

Specifications: Dell™ KM632 Desktop Wireless Keyboard

General • Electrical • Physical • Environmental • 2.4 GHz Wireless •

General

| Manufacturer | Chicony Electronics Co., Ltd. |
|-----------------------------------|---|
| Model number | KG-1089 |
| Connection type | 2.4 GHz Wireless technology |
| Supported Operating Systems | Microsoft® Windows® 7/Vista/ XP and Media Center Edition and Linux Ubuntu. |
| Rollover | Pseudo N-key rollover capability |
| Key mechanism | Rubber dome |

Electrical

| Operating Voltage | 2.0 V to 3.2V |
|-------------------|------------------|
| Battery life | approx. 6 months |
| Battery require | 2*AA Alkaline |

Physical Characteristics

| Height | 31.64 mm |
|--------|-----------|
| Length | 444.38 mm |

| Width | 141.01 mm |
|--------|---------------------------|
| Weight | 497.8g, without batteries |

Environmental

| Operating temperature | 0 °C to 40 °C |
|------------------------|--|
| Storage temperature | -40 °C to 65 °C |
| Operating humidity | 90%max Relative Humidity, non condensing |
| Storage humidity | 95%max Relative Humidity, non condensing |

2.4 GHz Wireless

| Radio transmission | Bi-directional, Enhanced Shock Burst™ |
|--------------------|---------------------------------------|
| Range | Up to 10 meters |

Please read all restrictions and disclaimers.

Features: Dell™ KM632 Desktop Wireless Mouse

Dell™ KM632 Desktop Wireless Mouse Front View



Label

- 1 Left Mouse Click
- 2 Right Mouse Click
- 3 Scroll Wheel
- 4 Green-colored Power Indicator Amber-colored Low Battery Indicator

Dell™ KM632 Desktop Wireless Keyboard Back View



Label

- 1 On/Off Switch
- 2 Optical Sensor

Please read all restrictions and disclaimers.

Troubleshooting: Dell™ KM632 Desktop Wireless Mouse

If you have problems with your mouse:

- Check if the batteries are placed in the correct position.
- Check if the On/Off switch is on.
- After installing the batteries, you will see a green-colored power indicator on the front of the mouse. The LED will fade off after 15 seconds.
- Remove and insert the USB receiver again.
- If you still have a problem, restart your computer.
- Try the USB Receiver on another USB connector.

Please read all restrictions and disclaimers.

Specifications: Dell™ KM632 Desktop Wireless Mouse

General • Electrical • Physical • Environmental • 2.4 GHz Wireless •

General

| Manufacturer | Chicony Electronics Co., Ltd. |
|-----------------------------------|---|
| Model number | MG-1090 |
| Connection type | 2.4 GHz Wireless technology |
| Supported Operating Systems | Microsoft® Windows® 7/Vista/ XP and Media Center Edition and Linux Ubuntu. |

Electrical

| Operating Voltage | 2.0V to 3.2V |
|-------------------|------------------|
| Battery life | approx. 6 months |
| Battery require | 2*AA Alkaline |

Physical Characteristic

| Height | 38.97 mm |
|--------|---------------------------|
| Width | 64.12mm |
| Length | 113.06 mm |
| Weight | 81.8 g, without batteries |

Environmental

| Operating temperature | 0 °C to 40 °C |
|------------------------|--|
| Storage temperature | -40 °C to 65 °C |
| Operating humidity | 90%max Relative Humidity, non condensing |
| Storage humidity | 90%max Relative Humidity, non condensing |

2.4 GHz Wireless

| Radio transmission | Bi-directional, Enhanced Shock Burst™ |
|--------------------|---------------------------------------|
| Range | Up to 10 meters |

Please read all restrictions and disclaimers.

Warranty: Dell™ KM632 Desktop Wireless Keyboard and Mouse

Limited Warranties and Return policies

Dell-branded products carry a 1-year limited hardware warranty. If purchased together with Dell system, it will follow the system warranty.

For U.S. customers: This purchase and your use of this product are subject to Dell's end user agreement, which you can find at www.dell.com/terms. This document contains a binding arbitration clause.

For European, Middle Eastern and African customers: Dell- branded products that are sold and used are subject to applicable national consumer legal rights, the terms of any retailer sale agreement that you have entered into (which will apply between you and the retailer) and Dell's end user contract terms. Dell may also provide an additional hardware warranty – full details of the Dell end user contract and warranty terms can be found by going to www.Dell.com, selecting your country from the list at the bottom of the "home" page and then clicking the "terms and conditions" link for the end user terms or the "support" link for the warranty terms.

FOR NON-U.S. CUSTOMERS: Dell- branded products that are sold and used are subject to applicable national consumer legal rights, the terms of any retailer sale agreement that you have entered into (which will apply between you and the retailer) and Dell's warranty terms. Dell may also provide an additional hardware warranty – full details of Dell's warranty terms can be found by going to www.Dell.com, selecting your country from the list at the bottom of the "home" page and then clicking the "terms and conditions" link or the "support" link for the warranty terms.

Please read all restrictions and disclaimers.

Regulatory: Dell™ Desktop KM632 Wireless Keyboard and Mouse Bundle

Regulatory and Safety Information Keyboard Regulatory Model: KG-1089 Mouse Regulatory Model: MG-1090 Dongle Regulatory Model: RG-1091

Regulatory Information

These devices comply with Part 15 of the FCC Rules. Operation of the devices is subject to the following two conditions: (1) The devices may not cause harmful interference, and (2) The devices must accept any interference that may cause undesired operation.

This equipment has been tested and found to comply with the limits for a Class B digital device, pursuant to Part 15 of the FCC Rules. These limits are designed to provide reasonable protection against harmful interference in a residential installation. This equipment generates, uses, and can radiate radio frequency energy. If the equipment is not installed and used in accordance with the instructions, the equipment may cause harmful interference to radio communications. There is no guarantee, however, that such interference will not occur in a particular installation. If this equipment does cause harmful interference to radio or television reception (which can be determined by turning the equipment off and on), the user is encouraged to try to correct the interference by taking one or more of the following measures:

- · Relocate this device.
- Increase the separation between the device and the receiver.
- Connect the device into an outlet on a circuit different from that of other electronics.
- Consult the dealer or an experienced radio technician for help.

Agency Approval: FCC, CE, cULus, ICES, VCCI, NOM, BSMI, NCC, C-Tick, SRRC, TELEC, IDA, KCC.

Please read all restrictions and disclaimers.

Certifications: Dell™ KM632 Desktop Wireless Keyboard and Mouse

Microsoft WHQL Logo

The Dell™ KM632 Desktop Wireless Keyboard and Mouse have passed WHQL logo testing by Microsoft Windows Hardware Quality Labs.

WHQL Logo is a certification scheme operated by Microsoft Windows Hardware Quality Labs. In this case it ensures that hardware is compatible with Microsoft Operating Systems. The keyboard and mouse are qualified through the use of WHQL test kits and has been included in the Microsoft Hardware Compatibility List.

Please read all restrictions and disclaimers.